

November 8, 2023

Daily Currency & Commodities Outlook

	Daily Recommendations					
Commodity/Index	Expiry	Action	Entry	Target	Stop Loss	Time Frame
Gold Mini	December	Sell	60480-60500	60100	60700	Intraday
GBPINR	November	Sell	102.50-102.52	102.05	102.70	Intraday

Research Analysts

Raj Deepak Singh rajdeepak.singh@icicisecurities.com

Saif Mukadam
saif.mukadam@icicisecurities.co
m

Anup Sahu anup.sahu@icicisecurities.com

Daily Snapshot



News and Developments

- Spot gold prices edged lower yesterday amid firm dollar. Further, investors focus turned towards US Federal Reserve policymakers speeches to get cues on interest rate trajectory
- As per CME Fedwatch tool expectations for Fed to keep rate steady at the next meeting stood at 90.2% while, prospects of first rate cut by 25bps in May 2024 meeting increased to 43.6% from 41.9% a day ago
- Yield on benchmark US 10-year treasury note decline to 4.571% and 2-year treasury yield, which typically moves in step with interest rate expectations edged up to 4.920%. Yields fell as several Fed policymakers were more balanced in their comments on inflation and the likely path of interest rates, suggesting that the central bank could be near the end of its tightening cycle.
- Crude oil prices slipped more than 4% yesterday amid strong dollar and mixed set of economic data from China. China's exports dropped 6.4% YoY in October, while imports rose 3.0% on the year last month, reinforcing fears that falling exports emphasize the economic headwinds
- Copper prices retreated amid form dollar and as Chinese trade data suggested that economic recovery in the world biggest consumer is loosing momentum. China's imports grew unexpectedly in October while exports contracted at a quicker pace, highlighting the challenges the economy faces at home and abroad. While, China's October imports of unwrought copper and copper ores both rose from a year ago

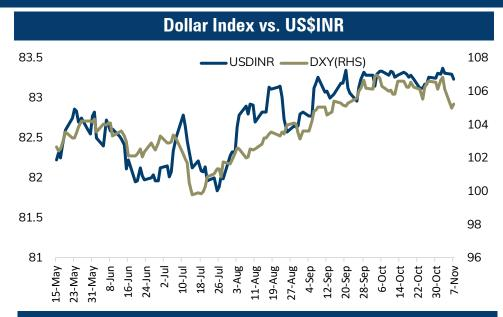
	Price	Performan	ice	
Commodity	LTP (₹)	Change	LTP (\$)	Change
Gold	60347	-0.70%	1969.45	-0.44%
Silver	70634	-2.06%	22.64	-1.70%
Copper	709.9	-0.53%	8186.50	-0.63%
Aluminium	208.4	-0.38%	2265.00	-0.98%
Zinc	226.8	0.11%	2568.00	-0.19%
Lead	187.2	0.03%	2188.50	0.37%
WTI Crude Oil	6507	-4.67%	77.37	-4.27%
US Nat Gas	262.5	-3.49%	3.14	-3.80%

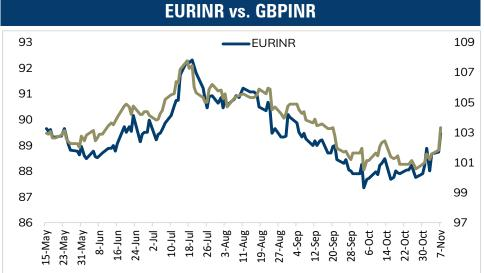
Domestic Currencies						
Futures	Close	% Change	Open Interest	Change in OI	Volume	Change in Vol
USDINR (27th Oct)	83.29	0.07%	5522955	-48565	941746	-337887
EURINR (27th oct)	89.02	-0.55%	121296	-14573	166609	-24486
GBPINR (27th Oct)	102.38	-0.93%	164149	-39109	345054	31057

	D	aily Sti	rategy Fo	llow-u	р	
Commodity/Index	Expiry	Action	Entry	Target	Stoploss	Comment
Copper	November	Buy	710.50-711	718	707	Stop Loss Triggered
EURINR	November	Sell	89.40-89.41	89.10	89.60	Not Initiated

Currency Outlook







Rupee Outlook

- Rupee depreciated on Tuesday, amid recovery in the dollar index. The US dollar index gained by 0.31% after comments from several Fed members' dampened the speculation that the Fed was finished tightening monetary policy.
- Rupee is expected to move in tight range as weaker crude oil prices and decline in US treasury yields would overshadow the balanced comments from the Fed members. Meanwhile, investors will remain cautious ahead of Fed Chair Powell's speech today. USDINR is likely to consolidate in between 83.10-83.40 in the near term. Only a move below 83.10 it would open the doors towards 82.90.

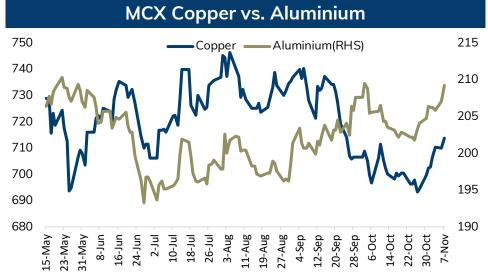
Euro and Pound Outlook

- The Euro edged below the 1.07 level amid recovery in the dollar along with the weaker German Industrial production numbers. The pair is likely to face the hurdle near 1.0730 and weaken towards 1.0650 on expectation of weaker retail sales numbers from Eurozone. EURINR is likely to dip towards 88.80, as long as it trades under rise towards 89.40.
- Pound lost more than 0.25% on Tuesday amid strong dollar. However, improved housing data limited the downside in the pair. The pair is expected to move towards 1.2225 as long as it trades under 1.2350. Meanwhile, investors will remain cautious ahead of the BOE Gov. Bailey's speech. GBPINR is expected to slide towards 102.00 as long as it trades under 102.80 levels.

Metal's Outlook







Bullion Outlook

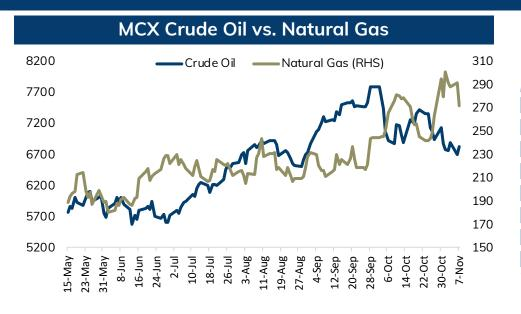
- Spot gold is likely face the hurdle near \$1980 levels and slip further towards \$1960 level amid firm dollar. Further, investors will remain cautious ahead of comments from US Fed Chair Powell to get more clarity on interest rate outlook. Meanwhile, demand for safe haven may increase as investors are concerned that rising tension between Hamas and Israel may escalate into wider conflict in Middle East
- MCX Gold prices is likely to move south towards 60,000 level as long as it trades below the resistance level of 60,600 levels
- MCX Silver is expected to slip further till 69,750 level as long as it sustains below 71,300 level.

Base Metal Outlook

- Copper prices are expected to trade with negative bias amid firm dollar and broader risk-off tone across markets. However, sharp downside may be cushioned on optimism that China will accelerate the issuance and use of government bonds to support economic growth.
- MCX Copper is likely to dive towards 704 level, as long as it stays below 714 level. A move below 704 would open the doors towards 698 levels.
- MCX aluminium is expected to rise further towards 210.0 level as long as it stays above 207.0 level

Energy Outlook





Daily Commodity Pivot Levels					
Commodity	S 2	S 1	Pivot	R1	R2
Gold	59915	60131	60367	60583	60819
Silver	69622	70128	71064	71570	72506
Copper	704.1	707.0	709.5	712.4	714.8
Aluminium	206.6	207.5	208.2	209.1	209.8
Zinc	224.4	225.6	226.3	227.5	228.2
Lead	186.2	186.7	187.0	187.5	187.8
Crude Oil	6321	6414	6572	6665	6823
Nat Gas	251	257	266	272	281

Energy Outlook

- NYMEX Crude oil is expected to slip further towards \$75.50 as long as it trades below \$78 amid firm dollar and steep build up in US Crude supplies. As per API figures US crude oil stockpiles rose by almost 12 million barrels last week. Further, mixed economic data from China raised worries about demand or crude. Additionally, EIA now expects total petroleum consumption in the country to fall by 300,000 bpd this year, reversing its earlier forecast of a 100,000 bpd increase. Meanwhile, investors fear over supply disruption amid escalating tensions in Middle East.
- MCX Crude oil is likely to slip further towards 6350 levels as long as it trades below 6650 levels.
- MCX Natural gas is expected to dive towards 255 level as long as it trades below 270 level

Daily Currency Pivot Levels					
Futures	S2	S1	Pivot	R1	R2
US\$INR (Oct)	83.22	83.26	83.28	83.31	83.33
US\$INR (Nov)	83.32	83.35	83.36	83.38	83.39
EURINR (Oct)	88.74	88.88	89.12	89.26	89.51
EURINR (Nov)	88.99	89.10	89.28	89.39	89.57
GBPINR (Oct)	101.99	102.19	102.53	102.72	103.06
GBPINR (Nov)	102.13	102.30	102.60	102.77	103.07
JPY INR (Oct)	55.46	55.54	55.65	55.74	55.85
JPYINR (Nov)	55.81	55.89	55.99	56.07	56.18

Key Parameters



Major Currency Pairs				
Currencies	Close	Pvs. Close	% Change	
DXY	105.54	105.22	0.31%	
US\$INR	83.27	83.22	0.06%	
EURUSD	1.0700	1.0718	-0.17%	
EURINR	88.95	89.43	-0.53%	
GBPUSD	1.2300	1.2344	-0.36%	
GBPINR	102.46	103.17	-0.69%	

	10 year government - G	lobal Bonds Yi	elds
Country	Close	Pvs. Close	Change
India	7.280	7.307	-0.027
US	4.567	4.643	-0.0766
Germany	2.658	2.739	-0.081
UK	4.270	4.377	-0.107
Japan	0.884	0.883	0.001

US	US Crude Stocks Change (Barrels)					
Release Date	Time (IST)	Actual	Forecast			
11/1/2023	8:00 PM	0.8M	1.5M			
10/25/2023	8:00 PM	1.4M	-0.5M			
10/18/2023	8:00 PM	-4.5M	-0.5M			
10/12/2023	8:00 PM	10.2M	-0.4M			
10/4/2023	8:00 PM	-2.2M	-0.1M			
9/27/2023	8:00 PM	-2.2M	-0.7M			
9/20/2023	8:00 PM	-2.1M	-1.3M			

LME Warehouse Stocks (Tonnes)				
Commodity	Current Stock	Change in Stock	% Change	
Copper	178750	-1500	-0.83%	
Aluminium	464100	-2600	-0.56%	
Zinc	75925	-800	-1.04%	
Lead	131350	1475	1.14%	
Nickel	40092	-810	-1.98%	

Economic Calendar



Date & Time (IST)	Country	Data & Events	Actual	Expected	Previous	Impact
Monday, November 06, 2023						
2:30 PM	Europe	Final Services PMI	47.80	47.80	47.80	Medium
Tuesday, November 07, 2023						
12:30 PM	Europe	German Industrial Production m/m	-1.4%	-0.1%	-0.2%	Medium
7:00 PM	US	Trade Balance	(-61.5)B	(-60.2)B	(-58.3)B	Medium
Wednesday, November 08, 2023						
3:30 PM	Europe	Retail Sales m/m		-0.2%	-1.2%	Medium
7:45 PM	US	Fed Chair Powell Speaks		-	-	High
Thursday, November 09, 2023						
7:00 AM	China	CPI y/y		-0.20%	0.00%	Medium
7:00 PM	US	Unemployment Claims		218k	217k	High
Friday, November 10, 2023						
12:30 AM	US	Fed Chair Powell Speaks		-	-	High
12:30 PM	UK	GDP m/m		0.00%	0.20%	High
12:30 PM	UK	Industrial Production m/m		-0.1%	-0.7%	Medium
5:30 PM	India	Industrial Production y/y		4.2%	10.3%	Medium
8:30 PM	US	Prelim UoM Consumer Sentiment		63.4	63.8	High
8:30 PM	US	Prelim UoM Inflation Expectations		-	4.2%	Medium





Pankaj Pandey Head – Research pankaj.pandey@icicisecurities.com

ICICI Direct Research Desk,

ICICI Securities Limited,

Third Floor, Brillanto House,

Road No 13, MIDC,

Andheri (East)

Mumbai – 400 093

research@icicidirect.com

Disclaimer



I/We, , Raj Deepak Singh BE, MBA (Finance), Saif Mukadam BSc, MMS (Finance), Anup Sahu BSc, MMS (Finance) Research Analysts, authors and the names subscribed to this report, hereby certify that all of the views expressed in this research report accurately reflect our views about the subject issuer(s) or securifies. We also certify that no part of our compensation was, is, or will be directly or indirectly related to the specific recommendation(s) or view(s) in this report. It is also confirmed that above mentioned Analysts of this report have not received any compensation from the companies mentioned in the report in the preceding twelve months and do not serve as an officer, director or employee of the companies mentioned in the report.

Terms & conditions and other disclosures:

ICICI Securities Limited (ICICI Securities) is a full-service, integrated investment banking and is, inter alia, engaged in the business of stock brokering and distribution of financial products.

ICICI Securities is Sebi registered stock broker, merchant banker, investment adviser, portfolio manager and Research Analyst. ICICI Securities is registered with Insurance Regulatory Development Authority of India Limited (IRDAI) as a composite corporate agent and with PFRDA as a Point of Presence. ICICI Securities Limited Research Analyst SEBI Registration Number – INH000000990. ICICI Securities Limited SEBI Registration is INZ000183631 for stock broker. Registered Office Address: ICICI Venture House, Appasaheb Marathe Marg, Prabhadevi, Mumbai - 400 025. CIN: 167120MH1995PLC086241, Tel: (91 22) 6807 7100. ICICI Securities is a subsidiary of ICICI Bank which is India's largest private sector bank and has its various subsidiaries engaged in businesses of housing finance, asset management, life insurance, general insurance, venture capital fund management, etc. ("associates"), the details in respect of which are available on www.icicibank.com.

Investments in securities market are subject to market risks. Read all the related documents carefully before investing.

Registration granted by Sebi and certification from NISM in no way guarantee performance of the intermediary or provide any assurance of returns to investors. None of the research recommendations promise or guarantee any assured, minimum or risk-free return to the investors.

Name of the Compliance officer (Research Analyst): Mr. Atul Agrawal Contact number: 022-40701000 E-mail Address: complianceofficer@icicisecurities.com

For any queries or grievances: Mr. Prabodh Avadhoot Email address: headservicequality@icicidirect.com Contact Number: 18601231122

ICICI Securities is one of the leading merchant bankers/ underwriters of securities and participate in virtually all securities trading markets in India. We and our associates might have investment banking and other business relationship with a significant percentage of companies covered by our Investment Research Department. ICICI Securities and its analysts, persons reporting to analysts and their relatives are generally prohibited from maintaining a financial interest in the securities or derivatives of any companies that the analysts cover.

Recommendation in reports based on technical and derivative analysis centre on studying charts of a stock's price movement, outstanding positions, trading volume etc as opposed to focusing on a company's fundamentals and, as such, may not match with the recommendation in fundamental reports. Investors may visit icicidirect.com to view the Fundamental and Technical Research Reports.

Our proprietary trading and investment businesses may make investment decisions that are inconsistent with the recommendations expressed herein.

The information and opinions in this report have been prepared by ICICI Securities and are subject to change without any notice. The report and information contained herein is strictly confidential and meant solely for the selected recipient and may not be altered in any way, transmitted to, copied or distributed, in part or in whole, to any other person or to the media or reproduced in any form, without prior written consent of ICICI Securities. While we would endeavour to update the information herein on a reasonable basis, ICICI Securities is under no obligation to update or keep the information current. Also, there may be regulatory, compliance or other reasons that may prevent ICICI Securities indicate that rating on a particular security has been suspended temporarily and such suspension is in compliance with applicable regulations and/or ICICI Securities policies, in circumstances where ICICI Securities might be acting in an advisory capacity to this company, or in certain other circumstances.

This report is based on information obtained from public sources and sources believed to be reliable, but no independent verification has been made nor is its accuracy or completeness guaranteed. This report and information herein is solely for informational purpose and shall not be used or considered as an offer document or solicitation of offer to buy or sell or subscribe for securities or other financial instruments. Though disseminated to all the customers simultaneously, not all customers may receive this report at the same time. ICICI Securities will not treat his report constitutes investment, legal, accounting and tax advice or a representation that any investment or strategy is suitable or appropriate to your specific circumstances. The securities discussed and opinions expressed in this report constitutes investment decisions, based on their own investment decisions, based on their own investment objectives, financial positions and needs of specific recipient. This may not be taken in substitution for the exercise of independent judgment by any recipient. The recipient should independently evaluate the investment risks. The value and return on investment may vary because of changes in interest rates, foreign exchange rates or any other reason. ICICI Securities accepts no liabilities whatsoever for any loss or damage of any kind arising out of the use of this report. Past performance is not necessarily a guide to future performance. Investors are advised to see Risk Disclosure Document to understand the risks associated before investing in the securities markets. Actual results may differ materially from those set forth in projections. Forward-looking statements are not predictions and may be subject to change without notice.

ICICI Securities or its associates might have managed or co-managed public offering of securities for the subject company or might have been mandated by the subject company for any other assignment in the past twelve months.

ICICI Securities or its associates might have received any compensation from the companies mentioned in the report during the period preceding twelve months from the date of this report for services in respect of managing or co-managing public offerings, corporate finance, investment banking or merchant banking, brokerage services or other advisory service in a merger or specific transaction.

ICICI Securities or its associates might have received any compensation for products or services other than investment banking or merchant banking or brokerage services from the companies mentioned in the report in the past twelve months.

ICICI Securities encourages independence in research report preparation and strives to minimize conflict in preparation of research report. ICICI Securities or its associates or its analysts did not receive any compensation or other benefits from the companies mentioned in the report or third party in connection with preparation of the research report. Accordingly, neither ICICI Securities nor Research Analysts and their relatives have any material conflict of interest at the time of publication of this report.

Compensation of our Research Analysts is not based on any specific merchant banking, investment banking or brokerage service transactions.

ICICI Securities or its subsidiaries collectively or Research Analysts or their relatives do not own 1% or more of the equity securities of the Company mentioned in the report as of the last day of the month preceding the publication of the research report.

Disclaimer



Since associates of ICICI Securities and ICICI Securities as an entity are engaged in various financial service businesses, they might have financial interests or actual/ beneficial ownership of one percent or more or other material conflict of interest in various companies including the subject company/companies mentioned in this report.

ICICI Securities may have issued other reports that are inconsistent with and reach different conclusion from the information presented in this report.

Neither the Research Analysts nor ICICI Securities have been engaged in market making activity for the companies mentioned in the report.

We submit that no material disciplinary action has been taken on ICICI Securities by any Regulatory Authority impacting Equity Research Analysis activities.

This report is not directed or intended for distribution to, or use by, any person or entity who is a citizen or resident of or located in any locality, state, country or other jurisdiction, where such distribution, publication, availability or use would be contrary to law, regulation or which would subject ICICI Securities and affiliates to any registration or licensing requirement within such jurisdiction. The securities described herein may or may not be eligible for sale in all jurisdictions or to certain category of investors. Persons in whose possession this document may come are required to inform themselves of and to observe such restriction.